

how to make:

1. Print and laminate popcorn sight word pieces.


2. Place sight words and POP! pieces in an empty microwave popcorn box or purchase a plastic popcorn container. I found mine for \$1 in the dollar section at Target!

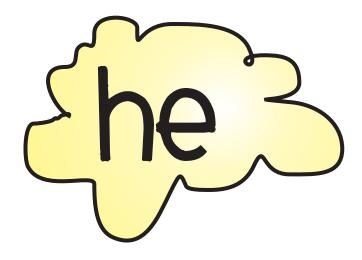
*Teacher Tip: Have a popcorn party when students learn all of the sight words!

how to play

- 1. Without looking, the first player chooses a popcorn piece from the container.
- 2. The player reads the card. If he/she is correct, it is the next player's turn. If he/she is incorrect, other players help by reading the word. It is the next player's turn.
- The state of the player has to put all of his or her pieces back in the container. It is the next player's turn.
 - 4. Keep playing until a given time is up.
 The player with the most pieces is the winner!






















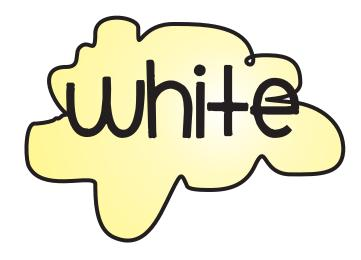

















































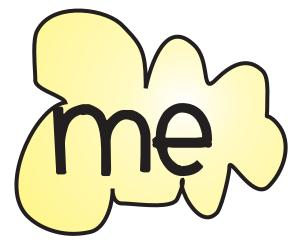














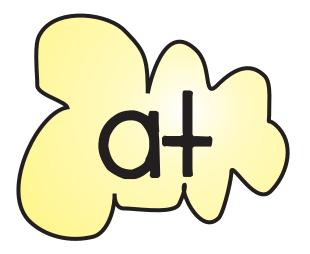































Poppin' Popcorn Sight Word Game
Copyright © Kindergarten Whale Tales
All rights reserved by the author.
Permission to copy for classroom use only.
Electronic distribution limited to classroom use only.

Check out new happenings in my classroom on my blog at:

