American Sign Language Packet

ASL Basics

		Language (ASL).
Greetings	ASL	
Hello		Include the follo
Good morning		2 greetings Asking and re
	·	Asking and re
Asking		2 good-byes
How are you?		
		A:
Answering		
I am fine.		B:
I am ok.		
I am bad.		A:
Namas		
Names What's your nan	202	B:
My name is	10!	
iviy name is		A:
Simple answers		A
Yes		B:
No		
		A:
Titles		
Mr.		B:
Mrs.		
Ms.		147.50
		Write additional today in English.
Manners	1	today ili Eligiisii.
Please		1
Thank you		
You're welcome		2
Colutations		
Salutations Good-bye		3
Good afternoon		4
Good night		4
Sood Inglit	l	5.
		J

Homework: Create a conversation in English.

Then practice it at home in American Sign Language (ASL).

following:

nd responding with a name nd responding how you are feeling

onal words below you've learned lish. Practice them in ASL at home.

Name: _____

Date and Day _____

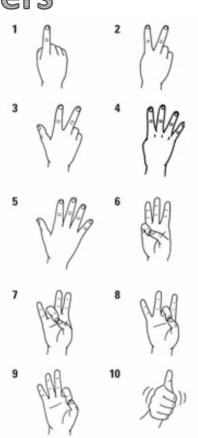
ASL Letters

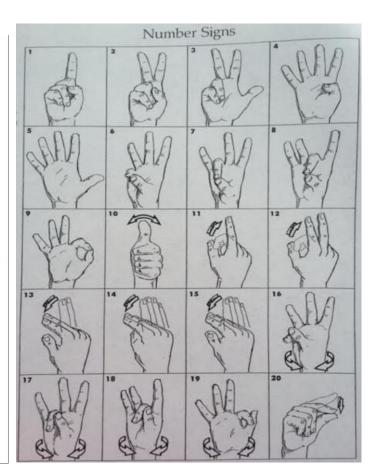


ASL Numbers

For numbers 1 through 5, your palm should face yourself.

For 6 through 9, your palm should face out toward the person who's reading the sign.





What is your phone number?

My phone number is --- ---.

Homework: Create a short conversation in English asking the following, and practice it in ASL at home: What is your phone number? My phone number is --- ----.

Question:

Answer:

Homework: Write 6 number statements in English. (example: 1 + 1= 2) Practice these numbers in ASL at home.

1. ______ 5. _____

2. ______ 6. ____

ASL Days & Months

Here is a list of the way the months indicated via fingerspelling in ASL:

JAN, FEB, MARCH, APRIL, MAY, JUNE, JULY, AUG, SEPT, OCT, NOV, DEC.

All States	Days of the Week	
inglish Sign	English	Sign
TONDAY	TUESDAY	CAP?
EDNESDAY	THURSDAY	A STATE OF THE STA
SIDAY STATES	SATURDAY	(P)
UNDAY		

Homework: Write the days of the week in order from Sunday through Saturday. Then sign them using ASL at home. Practice fingerspelling the months too.

- 1. _____
- 2. _____
- 3.
- 4. _____
- 5.
- 6.
- 7. _____

What day is it?

What month is it?

Today is Monday.

It's January.

When is your birthday?

It's the 5th of February.

Homework:

Create a short conversation in in English asking the following and practice it in ASL at home:

- 1. What day is it? It's ______.
- 2. What month is it? It's _____.
- 3. When is your birthday? It's the # of month.

1. Question:

Answer: _____

2. Question:

Answer:

3. Question:

Answer:

ASL Culture

You will learn about the history and culture of American Sign Language. You will learn what ASL is like today. Complete the blanks with the words from the PowerPoints in class.

•		19		37	
2	11	20	29	38	
3	12	21	30	39	
4	13	22	31	40	
5	14	23	32	41	
6	15	24	33	42	
				45	
8	17	26	35	46	

ASL Colors



FINE

What color is that?

It's _____.

What is your favorite color?

It's _____.

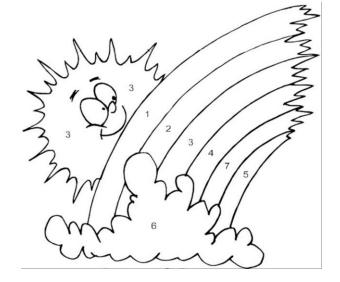
Classwork:
Color according to what your partner will sign.

Homework: Create a short conversation in English asking the following and practice it in ASL at home:

What color is that? This/That is _____.

Question:_____

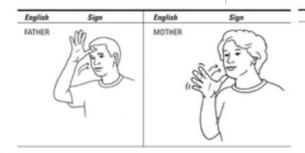
Answer:



ASL Family

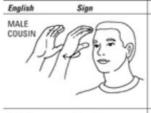
How many in your family?


I have



SON	(A) = 1	DAUGHTER	6
/	ALL		A
6	1 2		1
É		P E	
BROTHER	1	SISTER	A


















ASL Body Vocab.

Where does it hurt? _____



Name:	Date and Day
-------	--------------

ASL Culture

Answer the following ASL cultural statements using true or false. 1. _____Sign language is a universal language. 2. _____Sign language is an abbreviated form of communication. _Sign language is English on the hands. 4. I can learn sign language much faster than I could learn some other foreign language. Facial expression is important in sign language. 6. _____Sign language has no grammar. Sign language is used by all deaf people. 8. _____When exposed to it, deaf children learn sign language at an early age. Deaf children who learn sign language will never speak. 9. _____ 10. _____All deaf people can speak if they want to. 11. _____ It is impossible to sign if one's mouth is full. 12. Pointing one's finger at other people is impolite. 13. _____ It is very important to watch the other person's face and hands, when you read sign language. Deaf people will understand me better if I use my voice when I sign. 14. 15. _____ Deaf people drive only in real emergencies. It is impossible to sign and drive at the same time. 16. _____ Deaf Mute and Deaf and Dumb are appropriate descriptions of hearing impaired 17. _____ people. 18. _____One should always point at one's lips and enunciate more clearly when a deaf person doesn't understand something. After a course or two, one should be able to teach sign language in one's church or at one's work, etc. 20. _____Most parents of deaf children know sign language. 21. _____One should give deaf people money for the little fingerspelling cards they sell. Most deaf people have deaf children. 22. 23. ______Deaf people who use sign language generally have problems with English, while deaf people who use their voice and lipread generally do not have problems with English. 24. Wearing a hearing aid helps a deaf person hear normally just as wearing glasses can correct visual problems.

Name: _____

Date and Day _____

Bell Work

Day: Date:	_		
Write 8 types of greetings in English. Th	en sign them to your partner.		
15	i		
26	5	our	
3	7	to ye	
48	3	Then sign them to your	
Day: Date:	_	ign t	
Write 4 letters and 4 numbers. Then sig	• •	en s	
	_ 1		
		glisk	
	3	in Er	
4	4	ords	
Day: Date:		body vocabulary words in English.	
Write 4 days and 4 months. Then sign to	hem to your partner.	pula	1 2 E 4
1	1	voca	
2	2	λpc	
3	3	4	
4	4	Date: 's and	
Day:Date:		r Date: te 4 family members and tner.	
Write 8 colors in English. Then sign ther		mei	
1	5	mily	
2	6	4 fa	
3	7	Day: Write 4 partner	
4	8		ti 2, 8, 4
Day: Date:	In English, write 4 cultural facts you have lear	ned about	ASL.
1			
3			
4			