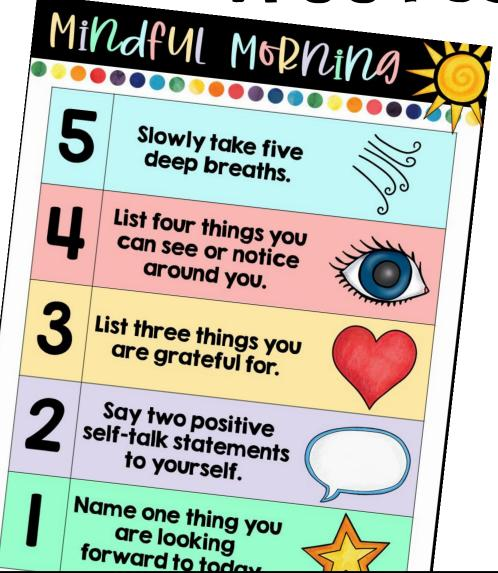
Minaful Modina



Free Poster





Practicing Mindfulness

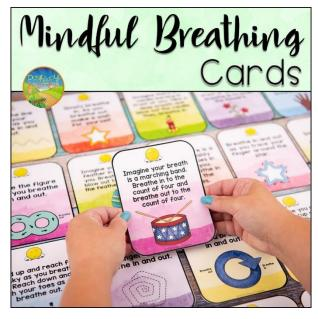
Mindfulness is learning to be present in the moment. That means not worry about the future or dwelling on the past. Instead, mindfulness can help kids and teens do their best in the "right now." This can be a helpful strategy to work on self-regulation, improve focus, and create a sense of calm.

Use the following poster to start each morning in a mindful way.

For more mindfulness activities, including guided lessons and techniques, consider some of the activities below. Note that each resource also includes a digital component.







Mindful Morning Poster Online Digital Version for Google Slides

Directions:

Click the link for the digital version:

Mindful Morning Poster



- 1. When you click the link, you'll see a screen that says, "Copy document."
- 2. Click the blue button that says "Make a copy" to transfer this file to your own Google Drive account. If you have Google Drive accounts with multiple email addresses, make sure you take note which email address is selected in the top right corner of the screen, so you can easily find the file in the future.
- 3. Once it is opened, you can rename it on the top left of your Google Drive account. Students will be able to click on any of the spaces to type their answers in!
- 4. If you want to save only PARTS of the document, select the pages you want by holding control and clicking on them. Then, choose file -> make a copy -> selected slides. Alternatively, you can make a copy and delete the pages you don't need. You can then rename the file as you choose.

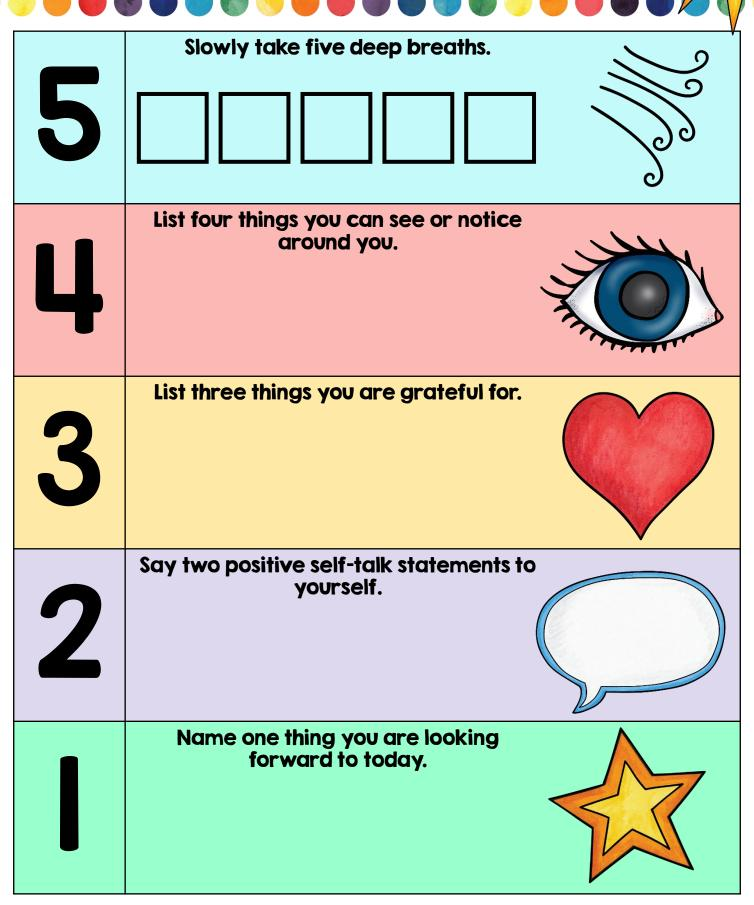
Note: Please do not share the link(s) with other educators. Doing so would be giving away this resource for free and would be against my terms of use. Please direct other educators to my store if they are interested. If you have questions, you can always feel free to email me at pathway@thepathway2success.com anytime. Thank you!

Mindful Modning

5 Slowly take five deep breaths. List four things you can see or notice around you. List three things you are grateful for. Say two positive self-talk statements to yourself. Name one thing you are looking

forward to today.

Mindful Modning



Mindful Modnina

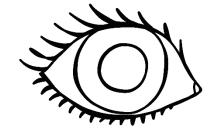
5

Slowly take five deep breaths.



4

List four things you can see or notice around you.




3

List three things you are grateful for.



2

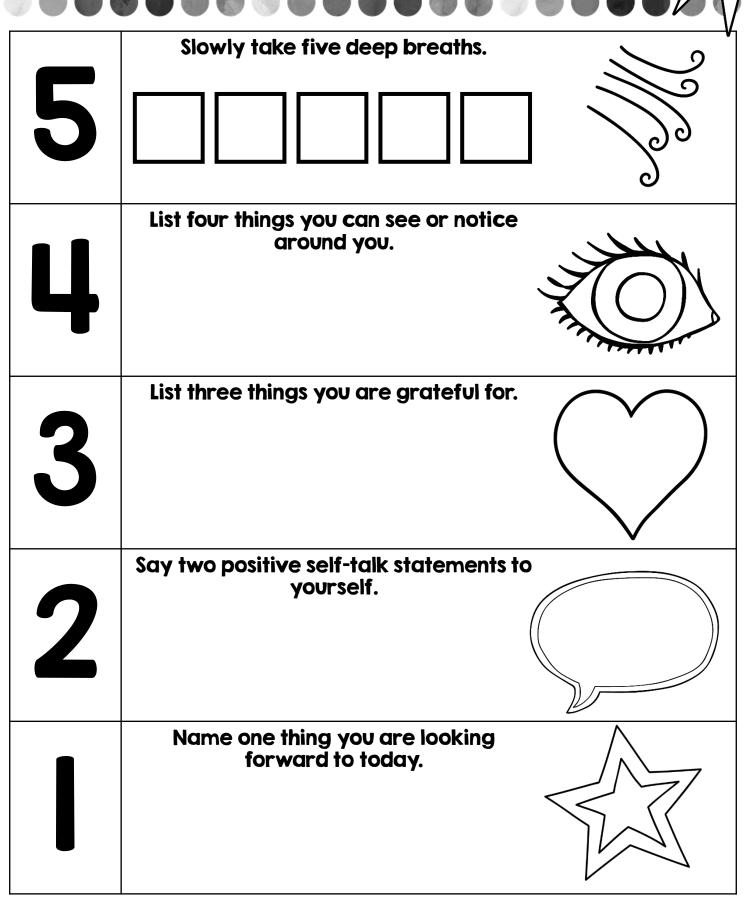
Say two positive self-talk statements to yourself.



Name one thing you are looking forward to today.



Mindful Modning



About the Author



Kristina Scully is a special educator and curriculum specialist with over 12 years' experience. She has a bachelor's degree in special and elementary education from the University of Hartford, along with a master's degree in special education with a specialization in autism from the University of St. Joseph. She has worked extensively with kids and young adults with social emotional needs, learning disabilities, autism, and more.

Follow Pathway 2 Success











www.thepathway2success.com

Terms of Use

This file comes with a limited use license for the original download <u>only</u>. Please respect the time and effort put into each project by <u>not giving it away to others</u>. Additional licenses can be purchased at my TpT store.

© Copyright 2020 Pathway 2 Success. All rights reserved. Permission is granted to copy pages specifically for student or teacher use only by the original purchaser or licensee. The reproduction of this product for any other use is strictly prohibited. Copying any part of the product and placing it on the Internet (even a personal/classroom website) is strictly prohibited. Doing so makes it possible for an Internet search to make the document available on the Internet, free of charge, and is a violation of the Digital Millennium Copyright Act (DMCA).

Disclaimer: These resources and materials are for supplementary support/education purposes and not intended as a replacement for counseling, education, or other necessary supports. Educators, parents, counselors, and others who utilize these materials are encouraged to seek out additional support, as needed.

All photos include permission to use in commercial resources. Credits include: Storyblocks, Unsplash, 123RF (cover images only), and Bob Scully.



Thank you VERY much for your purchase! Once you have used this product, please follow my TpT store and share your experience with others!

Clipart Credits

Krista Wallden

Paula Kim Studio








Graphics from the Pond

Teachers Resource Force







Mae Hates Mondays

Glitter Meets Glue

Teacher Karma









Educlips









Sarah Pecorino







Kate Hadfield



